

# Impact of previous surgery on prognosis in patients with cholangiocarcinoma under chemotherapy

Margherita Rimini1, Giovanni Brandi2, Francesco Leone3, Lorenzo Fornaro4, Valentina Burgio5, Mariaelena Casagrande6, Nicola Silvestris7,8, Francesco Montagnani3, Sara Lonardi9,10, Eleonora Lai11, Luca Falloppi12, Daniele Santini13, Francesca Bergamo10, Andrea Palloni2, Roberto Filippi14,15,16, Caterina Vivaldi4, Nicoletta Pella6, Oronzo Brunetti8, Massimo Aglietta14,15, Giorgio Frega2, Maria Antonietta Satolli15,16, Enrico Vasile4, Giuseppe Aprile6, Alessandro Rizzo2, Rosella Spadi16, Gianluca Masi4, Mario Scartozzi11, Eva Galizia12, Elisa Sperti17, Francesca Ratti18, Luca Aldrighetti18, Stefano Cascinu5, Andrea Casadei-Gardini5. 1) Department of Medical Oncology, Hospital Policlinico of Modena, Italy. 2) Oncology Unit, Departmental, Diagnostic and Specialty Medicine, Sant'Orsola-Malpighi Hospital. 3) Division of Medical Oncology, ASL BI, Nuovo Ospedale degli Infermi, Ponderano (BI), Italy 4) U.O. Oncologia Medica 2 Universitaria, Azienda Ospedaliero-Universitaria, Azienda Ospedaliero-Universit ASUFC, Udine, Italy 7) Department of Molecular Medicine, Faculty of Advanced Medical Sciences, Tabriz 5166614766, Iran. 8) IRCCS Istituto Tumori "Giovanni Paolo II" of Bari, 70124 Bari, Italy. 9) Early Phase Clinical Trial Unit, Department of Oncology, Veneto Institute of Oncology, University Hospital and University of Cagliari, Italy. 12) Medical Oncology, Campus Bio-Medico University of Rome, Rome, Italy. 14) Division of Medical Oncology, Candiolo Cancer Institute, FPO – IRCCS, Candiolo (TO), Italy 16) Centro Oncologico Ematologico Subalpino, Azienda Universitaria Ospedaliera Città della Salute e della Scienza di Torino, Torino, Italy 17) Division of Medical Oncology, Ordine Mauriziano Hospital, Turin, Italy. 18) Hepatobiliary Surgery, San Raffaele Hospital, Milan, Italy.

## BACKGROUND

Surgery is the only curative option for biliary tract cancer (BTC) patients, but recurrences are frequent. We investigated the role of previous surgery on survival in patients treated with chemotherapy.

## METHOD

Data of 823 patients with advanced BTC from 15 Italian Institutions were retrieved. Survival outcomes depending on previous surgery received (or not) were analysed by the log-rank test and a Cox hazards model was performed.

## CONCLUSIONS

A previous surgery is correlated to a better OS in patients treated with chemotherapy for advanced BTC, chiefly in iCCA.

#### RESULTS

The overall survival (OS) was 17.9 (95%) CI,15.2-49.9), 13.1 (95% CI,7.7-16.9) and 10.1 (95% CI, 9.2-15.9) months for patients treated with R0 resection, R1/2 resection and no surgery, respectively. In the subgroup with intrahepatic cholangiocarcinoma (iCCA), we highlighted an OS of 20.7 (95% CI, 16.6-49.9), 18.1 (95% CI, 4.6-25.7) and 11.1 months (95% CI, 9.7-81.4) in patients previously treated with R0 resection, R1/2 resection and no surgery, respectively. In the subgroup with extrahepatic cholangiocarcinoma (eCCA), we highlighted an OS of 14.0 (95% CI, 11.1-22.5), 16.9 (95% CI, 11.1-22.5) and 10.2 months (95% CI, 7.8-12.0) in patients previously treated with a R0 resection, R1/2 resection and no surgery, respectively. In the subgroup with gallbladder cancer (GBC), we highlighted an OS of 17.2 (95% CI, 6.8-22.6), 6.7 (95% CI, 4.1-26.3) and 8.3 months (95% CI, 7.3-9.3) in patients previously treated with R0 resection, R1/2 resection and no surgery, respectively. Finally, patients no-resected showed a poorer OS to second line compared those previously resected (95% CI, 1.51-3.71).

### REFERENCES

- unresectable combined hepatocellular and cholangiocarcinoma. Cancer Sci. 2018 Aug;109(8):2549-2557.
- study. Int J Surg. 2018 Jun;54(Pt A):156-162.

CONTACTOS Margherita.rimini@gmail.com casadeigardini@gmail.com

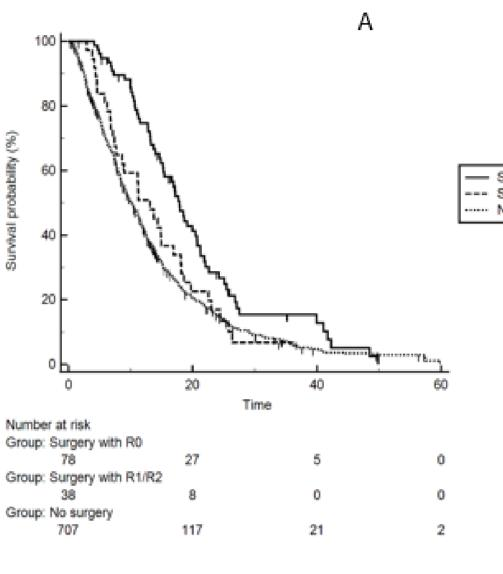
Charcteristics	No Surgery	Surgery with R0	Surgery with R1/2	þ
Female Male	48.1 51.9	49.4 50.6	44.7 55.3	0.89
Intrahepatic Extrahepatic Gallbldder	64.2 18.4 17.4	49.4 34.2 16.4	31.6 31.6 36.8	<0.000 1
Locally advanced Metastatic disease	5.9 94.1	12.6 87.4	21.0 79.0	0.0004
Drainage Yes No	25.9 74.1	10.1 89.9	32.4 67.6	0.0045
ECOG 0 1 >1	37.9 52.1 10.0	54.4 43.0 2.6	50.0 34.2 15.8	0.0052
Chemotherapy Platinum plus gem Others	70.2 29.8	94.9 5.1	93.8 6.2	<0.000 1
Maximum response CR+RP SD PD	19.0 30.5 50.5	22.4 38.1 39.5	21.6 38.9 39.5	0.34
Ca 19.9	157 (128-192)	96 (65-255)	140 (58-616)	0.39
Bilirubin	0.76 (0.70-80)	0.66 (0.56-0.73)	0.71 (0.50-0.74)	0.04

**Table 1. Patients characteristics** 

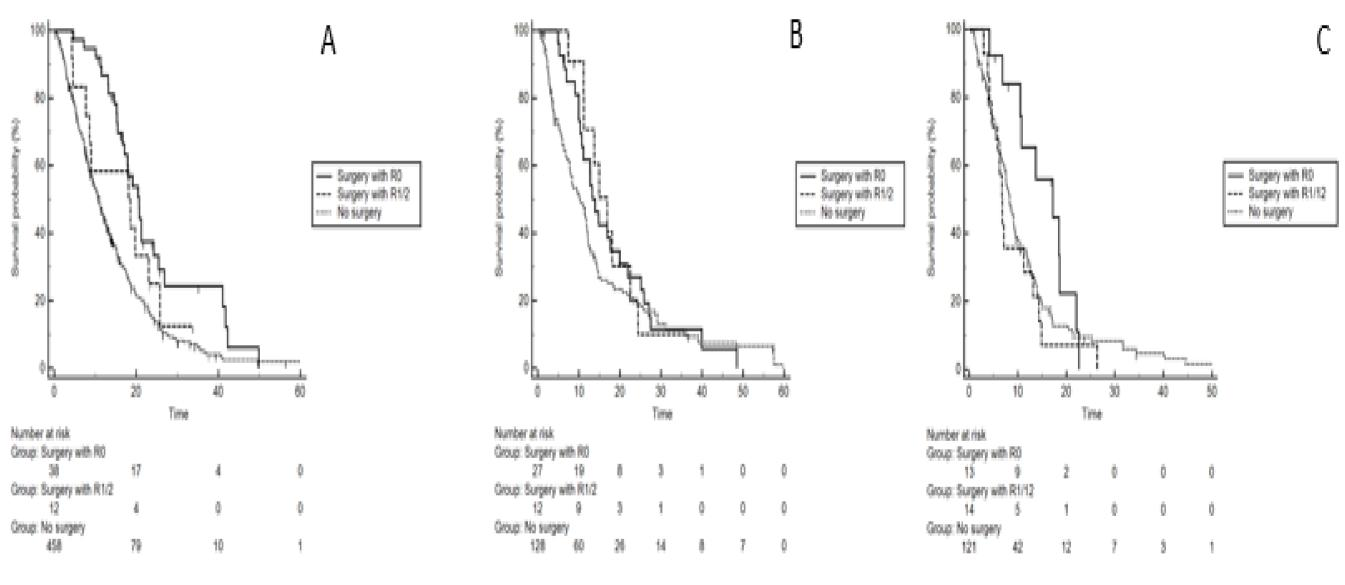
1. McNamara MG, Aneja P, Maganti M, Horgan AM, Cleary S, Knox JJ. Do recurrent and de novo metastatic biliary tract cancer patients have the same outcome on treatment? Journal of Clinical Oncology 33, no. 3\_suppl (January 20, 2015) 351-351. 2. McNamara MG, Templeton AJ, Maganti M, Walter T, Horgan AM, McKeever L, Min T, Amir E, Knox JJ. Neutrophil/lymphocyte ratio as a prognostic factor in biliary tract cancer. Eur J Cancer. 2014 Jun; 50(9): 1581-9. 3. Kobayashi S, Terashima T, Shiba S, Yoshida Y, Yamada I, Iwadou S, Horiguchi S, Takada R, Morizane C, Mizuno N, Ikeda M, Ueno M, Furuse J. Multicenter retrospective analysis of systemic chemotherapy for

4. Ohira M, Kobayashi T, Hashimoto M, Tazawa H, Abe T, Oshita A, Kohashi T, Irei T, Oishi K, Ohdan H; Hiroshima Surgical study group of Clinical Oncology (HiSCO). Prognostic factors in patients with recurrent intrahepatic cholangiocarcinoma after curative resection: A retrospective cohort

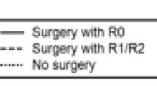


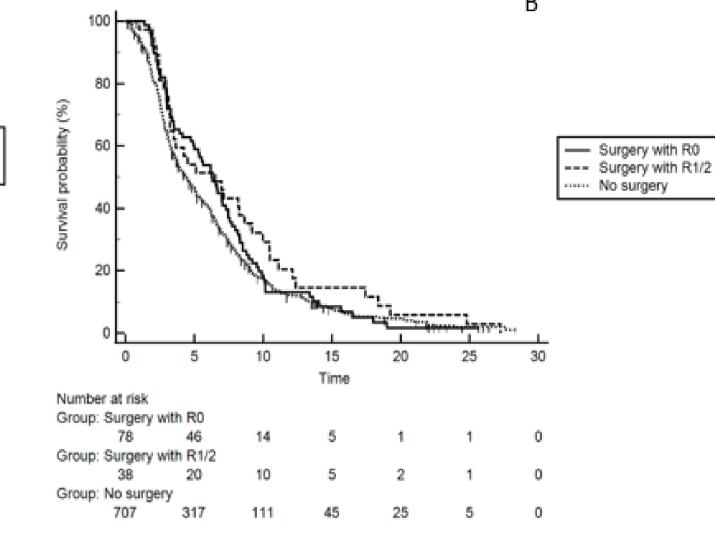


treatment in iCCA (A), eCCA (B) and GBC (C).



#### Figure 1. Kaplan Mayer for OS (A) and PFS (B) in first-line chemotherapy according to the previous





## Figure 2. Kaplan Mayer for OS in first-line chemotherapy according to the previous surgery





Therapy

