BSH 2020 VIRTUAL 9 - 14 NOVEMBER

J.



Updated results of a Phase Ib/II randomised study: Polatuzumab vedotin (Pola) plus bendamustine (B) with rituximab (R) in relapsed/refractory diffuse large B-cell lymphoma (R/R DLBCL)

L.H. Sehn,¹ M.J. Matasar,² C.R. Flowers,³ M. Kamdar,⁴ A.K. McMillan,⁵ M. Hertzberg,⁶ S. Assouline,⁷ T.M. Kim,⁹ M. Ozcan,¹⁰ B. Croft,¹¹ J. Hirata,¹¹ J. Cheng,¹² G. Ku,¹¹ A.F. Herrera¹³

¹BC Cancer Centre for Lymphoid Cancer and The University of British Columbia, Vancouver, Canada; ²Memorial Sloan Kettering Cancer Center, New York, NY, USA; ³Winship Cancer Institute of Emory University, Atlanta, GA, USA; ⁴School of Medicine, University of Colorado, Denver, CO, USA; ⁵Center for Clinical Haematology, Nottingham University Hospitals NHS Trust, Nottingham, UK; ⁶Prince of Wales Hospital and University of NSW, Sydney, Australia; ⁷Jewish General Hospital, Montreal, Canada; ⁸Seoul National University Hospital, Seoul, South Korea; ⁹Sungkyunkwan University School of Medicine, Samsung Medical Center, Seoul, South Korea; ¹⁰Ankara University, Ankara, Turkey; ¹¹Genentech Inc., South San Francisco, CA, USA; ¹²F. Hoffmann-La Roche Ltd., Mississauga, Canada; ¹³City of Hope Medical Centre, Duarte, CA, USA.





- Patients with transplant-ineligible R/R DLBCL have poor outcomes and limited treatment options.¹
- Pola is an antibody-drug conjugate targeting CD79b, a component of the B-cell receptor ubiquitously expressed in DLBCL.²
- Pola in combination with B and R (pola-BR) was recently approved by the US Food and Drug Administration (FDA) for the treatment of third-line or later R/R DLBCL.³
- Results from the Phase (Ph) Ib safety run-in (pola-BR) and Ph II randomised DLBCL arms (pola-BR vs BR) of GO29365 have been previously reported.⁴ With an additional year of follow-up (f/up), we report updated outcomes of this DLBCL cohort (ClinicalTrials.gov: NCT02257567).

METHODS

 Key eligibility criteria: transplant-ineligible DLBCL with ≥1 prior therapy (excludes grade 3b follicular lymphoma, transformed indolent non-Hodgkin lymphoma and central nervous system lymphoma). Prior autologous stem cell As of 15 March 2019, median f/up for the Ph Ib pola-BR and Ph II randomised (pola-BR vs BR) cohorts was 46 and 30 months, respectively.

Patients

- Baseline characteristics for patients in the Ph II randomised cohort were previously described.^{3,4} The median number of prior lines of therapy was 2, with 75% of pola-BR and 85% of BR patients refractory to their last prior therapy.
- Ph Ib pola-BR (n=6): 4 remain alive in f/up and 2 discontinued the study (both died from progressive disease [PD]).
- Ph II pola-BR (n=40): 9 patients remain alive in f/up and 31 discontinued the study (15 died from PD, 10 died from an adverse event (AE), 5 withdrew consent, 1 other reason).
- Ph II BR (n=40): 2 alive remain in f/up and 38 discontinued the study (19 died from PD, 10 died from an AE, 6 withdrew consent, 3 other reasons).

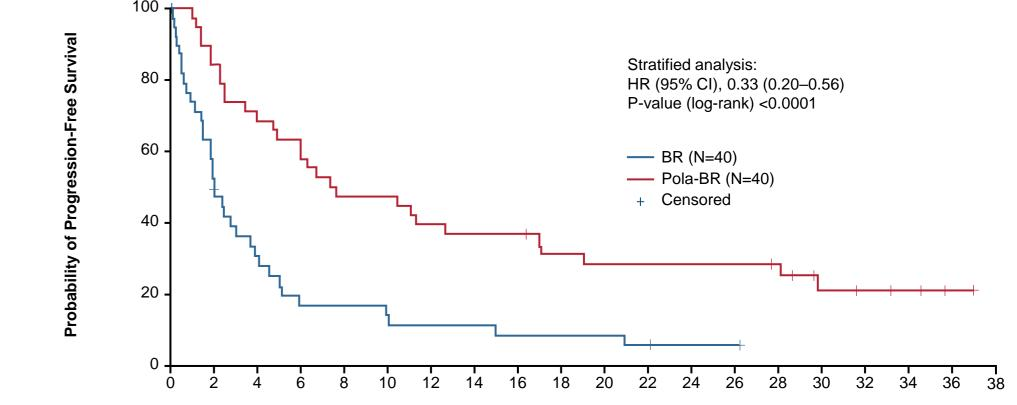
Safety

- The overall safety profile has been previously described.^{3,4} The safety-evaluable population includes all patients in the Ph Ib/II randomised arms that received at least one dose of any study drug (pola-BR, n=45).
- Peripheral neuropathy [PN] events (per Standardised MedDRA Query) occurred in 40% (18/45) of patients treated with pola-BR (all grade 1–2). Median time to resolution was approximately 8 days (range: 0–69) with 56% (10/18) experiencing complete resolution. Eight patients had ongoing PN at cutoff: 4 discontinued the study due to death from PD/AE, 3 had unresolved grade 1, and 1 had improving PN (maximum grade 1).
- Second malignancies occurred in 4% (2/45) and 5% (2/39) of patients treated with pola-BR and BR, respectively (Table 1).
- No new viral or *Pneumocystis jirovecii* pneumonia (PJP) infections were observed with additional f/up. Five patients treated with pola-BR had infections (2 herpes zoster [VZV], 2 cytomegalovirus [CMV] infection, 1 PJP) and 3 patients treated with BR had infections (2 VZV, 1 CMV) on study.

Table 1. Second malignancies (safety evaluable)

Treatment	Second malignancy	Age (years)/ gender	Cycles received	Study day of onset	Prior lines
Pola-BR	Prostate cancer 75/M	75/M	6	766	R-CHOP
		0	700	R-GemOx	
	Squamous cell carcinoma	73/M	5	219	R-CHOP
	Myelodysplastic syndrome			263	
BR	Papillary thyroid cancer	77/F	6	160	R-CHOP
	Epiglottic carcinoma	74/M	6	215	R-CHOP
	Myelodysplastic syndrome			444	





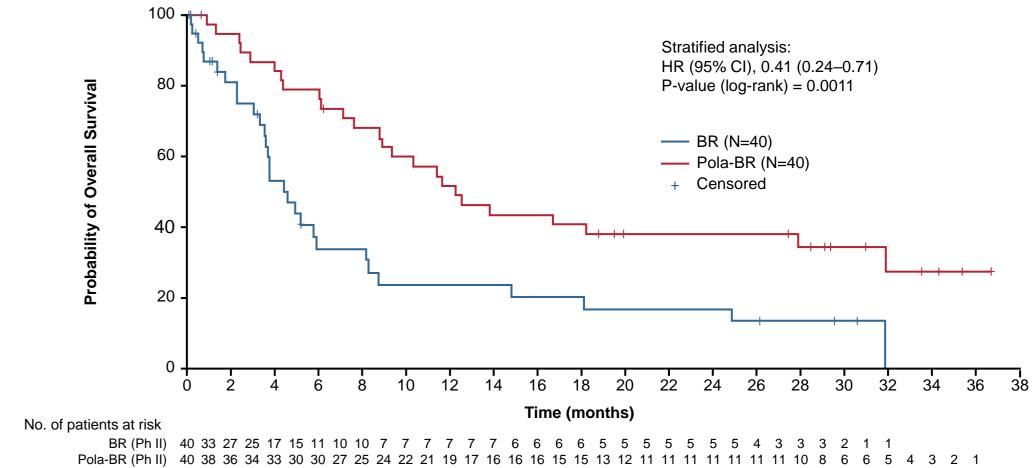
 Time (months)

 No. of patients at risk
 BR (Ph II)
 40 28 20 14 11 9 6 6 6 6 5 4 4 4 4 3 3 3 3 3 3 2 1 1 1 1 1
 1

 Pola-BR (Ph II)
 40 38 32 28 26 24 23 20 18 18 18 17 15 14 14 14 12 11 11 10 10 10 10 10 10 10 9 7 5 5 4 4 3 2 1
 1

BR, bendamustine and rituximab; CI, confidence interval; HR, hazard ratio; INV, investigator assessment; Ph, phase; Pola, polatuzumab vedotin.

Figure 2. Overall survival by INV (Ph II randomised)



BR, bendamustine and rituximab; CI, confidence interval; HR, hazard ratio; INV, investigator assessment; Ph, phase; Pola, polatuzumab vedotin.

transplant (SCT) was allowed. Exclusion criteria: SCT-eligible, prior allogeneic SCT.

- Study endpoints and methods were previously reported.⁴
- Exploratory analysis: for patients treated with pola-BR in the randomised Ph II cohort, associations between baseline characteristics and response durations >12 months by investigator assessment (INV) were examined using Fisher's exact test.

CONCLUSIONS

- With an additional year of follow-up, PFS (INV) and OS remain significantly better for patients receiving pola-BR than BR.
- Seventeen (38%) patients treated with pola-BR had response durations (INV)
 ≥12 months and 13 (29%) patients had long-term durable responses lasting
 ≥24 months.
- No new safety signals were identified.
- The addition of pola to BR did not appear to increase the risk of second malignancy or infection (including VZV and PJP) compared with BR alone.

BR, bendamustine and rituximab; F, female; M, male; Pola, polatuzumab vedotin; R-CHOP, rituximab-cyclophosphamide, doxorubicin, vincristine, and prednisone; R-GemOx, rituximab-gemcitabine, oxaliplatin.

Efficacy

- Ph Ib: all 3 responders remain in remission without further therapy. Median duration of response (DOR) by INV was 44.6 months (95% confidence interval [CI]: not estimable [NE]–NE; range: 28.9–44.6 months). Median progression-free survival (PFS) by INV and overall survival (OS) were 24.3 months (95% CI: 1.8–46.7) and NE (95% CI: 5.6–NE), respectively.
- Randomised Ph II: 9 (23%) patients in the pola-BR arm and 2 (5%) in the BR arm had an ongoing response as of last f/up. Time to first response corresponded with the interim response assessment time point, with a median of 2.0 months in both arms.
- Updated DOR, PFS, and OS for the Ph II randomised arms (intent-to-treat [ITT]) are shown in Table 2, Figure 1, and Figure 2. A swimlane plot of DOR (INV) for these patients is shown in Figure 3. One patient in the pola-BR arm (allogeneic SCT) and 2 patients in the BR arm (1 allogeneic SCT; 1 radiation) received consolidative therapy.

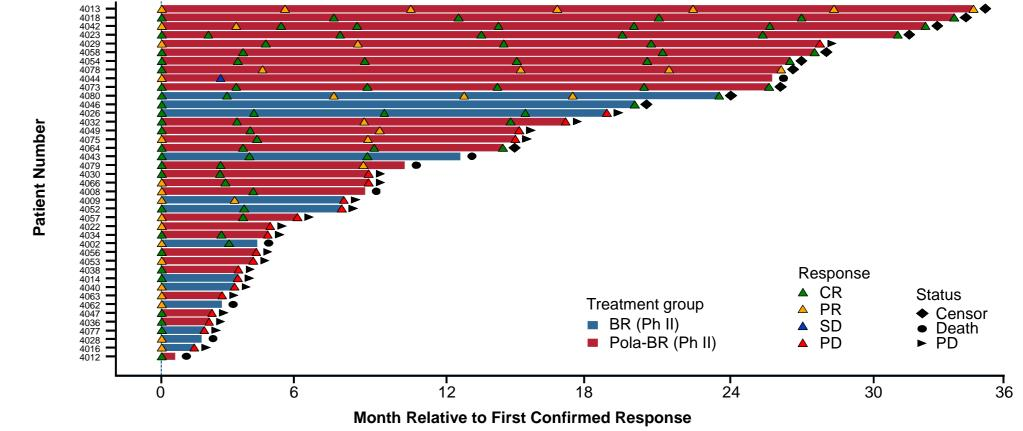
Table 2. Updated efficacy outcomes (Ph II randomised)

INV-assessed	Pola-BR (n=40)	BR (n=40)	
Median DOR, months (95% CI)* [†]	12.7 (5.8–27.9)	4.1 (2.6–12.7)	
HR (95% CI)	0.42 (0.19–0.91); p=0.0245		
Median PFS, months (95% CI)	7.5 (4.9–17.0)	2.0 (1.5–3.7)	
HR (95% CI)	0.33 (0.20–0.56); p<0.0001		
Median OS, months (95% CI)	12.4 (9.0–32.0)	4.7 (3.7–8.3)	
HR (95% CI)	0.41 (0.24–0.71); p=0.0011		

HR (hazard ratio) and p-values based on stratified analysis. *All responding patients: pola-BR n=28; BR n=13. [†]Median DOR (95% CI) by INV after censoring for consolidative therapy: pola-BR 10.3 months (5.8–NE); BR 3.3 months (2.6–18.9). BR, bendamustine and rituximab; CI, confidence interval; DOR, duration of response; INV, investigator assessment; NE, not estimable; OS, overall survival; PFS, progression-free survival; Ph, phase; pola, polatuzumab vedotin.

Ph Ib/II pola-BR: 38% (17/45) patients had response durations ≥12 months (INV) and 29%
 (42/45) patients had large to make the second patients (INV). One patients

Figure 3. Progression-free survival by INV (Ph II randomised)



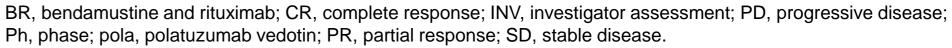


Table 3. Baseline characteristics according to DOR >12 months by INV (Ph II randomised; pola-BR)

Baseline factor, n (%)	DOR ≤12 months (n=14)	DOR >12 months (n=14)	Fisher's exact test
Age, years ≥65 <65	10 (71.4) 4 (28.6)	8 (57.1) 6 (42.9)	0.695
Ann Arbor stage at study entry I/II III/IV	1 (7.1) 13 (92.9)	4 (28.6) 10 (71.4)	0.326
IPI at study entry 0–2 3–5	4 (28.6) 10 (71.4)	9 (64.3) 5 (35.7)	0.128
Prior lines of treatment 1 2 or more	4 (28.6) 10 (71.4)	5 (35.7) 9 (64.3)	>0.999
Refractory to the last prior treatment Yes No	10 (71.4) 4 (28.6)	8 (57.1) 6 (42.9)	0.695
Primary refractory Yes No	6 (42.9) 8 (57.1)	4 (28.6) 10 (71.4)	0.695
Prior stem cell transplant Yes No	5 (35.7) 9 (64.3)	3 (21.4) 11 (78.6)	0.678
DOR to prior last treatment ≤12 months >12 months	10 (71.4) 4 (28.6)	10 (71.4) 4 (28.6)	>0.999
Double expressor Yes No	4 (28.6) 10 (71.4)	6 (42.9) 8 (57.1)	0.695
Cell of origin ABC GCB	(n=14) 9 (64.3) 5 (35.7)	(n=9) 6 (66.7) 3 (33.3)	>0.999

- The majority of PN observed was low grade, manageable, and mostly reversible.
- Pola in combination with BR was recently approved by the FDA³ and represents an effective treatment option for patients with R/R DLBCL.
- (13/45) patients had long-term durable responses lasting \geq 24 months (INV). One patient underwent consolidative allogeneic SCT and remains in remission as of data cutoff (response duration \geq 27.7 months).
- Randomised Ph II: 48% (19/40) patients in the pola-BR arm and 18% (7/40) patients in the BR arm had documented persistent responses (defined as having two consecutive responses of complete response [CR] or partial response [PR] per INV). Median OS for these patients was NE (32.0–NE) in the pola-BR arm and 25.0 months (14.9–32.0) in the BR arm.
- Randomised Ph II pola-BR: no baseline characteristics, including lines of prior therapy or refractory status, were significantly associated with responses lasting >12 months (INV) for all responding patients treated with pola-BR. Results from the Fisher's exact test are shown in Table 3.

ABC, activated B-cell-like; BR, bendamustine and rituximab; DOR, duration of response; GCB, germinal center B-cell-like; INV, investigator assessment; IPI, International Prognostic Index; Ph, phase; pola, polatuzumab vedotin.

DISCLOSURES

This study was sponsored by F. Hoffmann-La Roche Ltd. LHS: consultancy (AbbVie, Amgen, Apobiologix, AstraZeneca, Acerta, Celgene, F. Hoffmann-La Roche Ltd., Genentech, Inc., Gilead, Janssen, Kite, Karyopharm, Lundbeck, Merck, MorphoSys, Seattle Genetics, Teva, Takeda, TG Therapeutics, Verastem), research funding (F. Hoffmann-La Roche Ltd., Genentech, Inc.), honoraria (AbbVie, Amgen, Apobiologix, AstraZeneca, Acerta, Celgene, F. Hoffmann-La Roche Ltd., Genentech, Inc., Gilead, Janssen, Kite, Karyopharm, Lundbeck, Merck, MorphoSys, Seattle Genetics, Teva, Takeda, TG Therapeutics, Verastem); MJM: consultancy (Bayer, Daiichi Sankyo, F. Hoffmann-La Roche Ltd., Genentech, Inc., Juno Therapeutics, Merck, Rocket Medical, Seattle Genetics, Teva), ownership interests (Merck), research funding (F. Hoffmann-La Roche Ltd., Genentech, Inc., GlaxoSmithKline, Janssen, Pharmacyclics, Rocket Medical, Seattle Genetics); CRF: consultancy (AbbVie, AstraZeneca, Bayer, BeiGene, Celgene, Denovo Biopharma, Genentech, Inc., F. Hoffmann-La Roche Ltd., Gilead, Janssen, Karyopharm, OptumRx, Pharmacyclics, Spectrum), research funding (AbbVie, Acerta, BeiGene, Burroughs Wellcome Fund, Celgene, Eastern Cooperative Oncology Group, Gilead, Genentech, Inc., F. Hoffmann-La Roche Ltd., Janssen, Millennium, National Cancer Institute, Pharmacyclics, Takeda, TG Therapeutics, V Foundation); MKK: consultancy (AstraZeneca, Genentech, Inc., Pharmacyclics), speaker's bureau (Seattle Genetics); AKM: research funding (Pfizer), honoraria (Bristol-Myers Squibb, Celgene, F. Hoffmann-La Roche Ltd., Janssen, Pfizer, Sandoz,), speaker's bureau (Celgene, F. Hoffmann-La Roche Ltd., Janssen, Pfizer), speaker's bureau (Janssen, Pfizer); TMK: consultancy (AstraZeneca, Bayer, Novartis, Sanofi, Takeda), research funding (AstraZeneca); WSK: research funding (Celltrion, Dong-A, F. Hoffmann-La Roche Ltd., Johnson & Johnson, Kyowa-Kirin, Mundipharma, Novartis); MO: research funding (AbbVie, Archigen Biotech, Bayer, Celgene, F. Hoffmann-La Roche Ltd., Janssen, MSD,

REFERENCES

 1. Thieblemont C, Coiffier B. J Clin Oncol 2007;25:1916–23.
 3. Polatuzuma

 2. Dornan D, et al. Blood 2009;114:2721–9.
 4. Sehn L, et al.

Polatuzumab vedotin USPI 2019.
 Sehn L, et al. J Clin Oncol 2020;38:155–65.

ACKNOWLEDGEMENTS

We thank the participating patients and their families, the investigators, and the research staff. Third-party editorial assistance, under the direction of Drs Laurie Sehn and Brandon Croft, was provided by Rachel Hubbard, MSc, of Gardiner-Caldwell Communications, and was funded by F. Hoffmann-La Roche Ltd.



